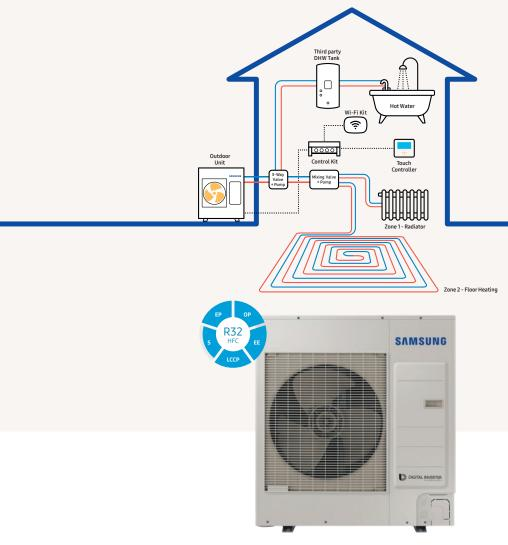
SAMSUNGClimate Solutions





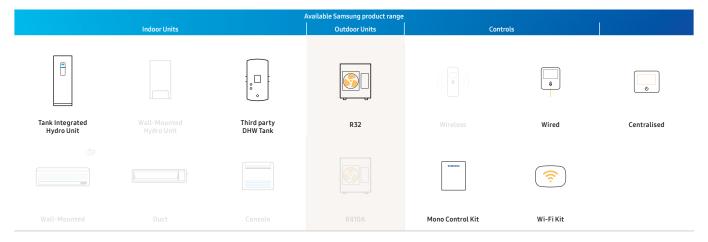
SAMSUNG



Samsung EHS Mono R32 - 8kW

The EHS Mono can be used with the Samsung ClimateHub or connected to third party equipment such as a Domestic Hot Water (DHW) Tank thanks to the Samsung Mono control kit.







Specifications

	Outdoor Unit					AE080RXYDEG/EU MIM-E03CN	AE080RXYDGG/EU MIM-E03CN
Control Kit							
System	Operation	Nominal	Heating A7/W351 / A7/W552		kW	8.0/7.1	8.0/7.1
		Capacity	Cooling A35/W18 ¹		kW	7.5	7.5
		Power Input	Heating A7/W35 ¹ / A7/W55 ²		kW	1.77/2.53	1.77/2.53
		(Nominal)	Cooling A35/W18 ¹		kW	1.90	1.90
		COP (Nominal Heating) A7/W351/		51 / A7/W552	W/W	4.52/2.81	4.52/2.81
		EER (Nominal Cooling) A35/W18 ¹			W/W	3.95	3.95
		SCOP LWT 35°C/55°C			W/W	4.44/3.23	4.44/3.23
		Seasonal space heating enr.efficiency ηs LWT 35°C/ 55°C			ETA%	175/126	175/126
		Seasonal space heating eff. class* LWT 35°C/ 55°C			-	A*** / A**	A*** / A**
		Current		MCA	Α	22.00	10.00
				MFA	Α	27.50	16.10
		Leaving Water	Temperature ³	Heating	°C	15~65	15~65
				Cooling	°C	5~25	5~25
	Functions	Smart Grid Ready / PV Enabled			-	•	•
		3-Step Quiet Mode			-	•	•
	2-zone Control				-	•	•
Outdoor Unit	Power Supply	upply			Ф, V, Hz	1Ф, 220~240 V, 50 Hz	3Ф, 380~415 V, 50 Hz
	Compressor	Туре			-	BLDC Twin Rotary	BLDC Twin Rotary
	Base Heater	Capacity			kW	0.15	0.15
	Sound	Sound Pressure	e ⁴	Heating Std	dB(A)	48	48
				Cooling Std	dB(A)	48	48
		Sound Power		Heating Std	dB(A)	63	63
	Dimensions	Net Weight		kg	76.0	75.0	
		Net Dimensions (WxHxD)			mm	940 x 998 x 330	940 x 998 x 330
	Piping	Water Pipe Inlet/ Outlet		Φ, mm	25/ 25	25/25	
	Refrigerant	Туре				R32 (Fluorinated greenhouse gas, GWP=675)	R32 (Fluorinated greenhouse gas, GWP=675)
		Factory Charging		tCO₂e	0.78	0.78	
					kg	1.15	1.15
	Operation	Ambient Temp	erature	Heating	°C	-25~35	-25~35
				Cooling	°C	10~46	10~46
				DHW	°C	-25~43	-25~43

^{*}A+++ energy label is available according to EU No. 811/2013 label classification 2019, on a scale from D to A+++

⁴Sound pressure level is obtained in an anechoic room. Sound pressure level is a relative value, depending on the distance and acoustic environment Sound pressure level may differ depending on operation conditions.

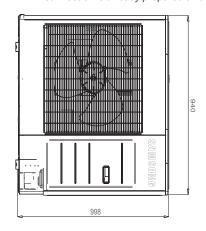


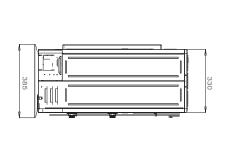


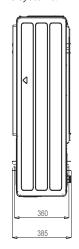


PV enabled & Smart Grid Ready

It optimises the self-consumption of electricity produced by photovoltaic panels. Connection is already prepared on the hydronic modules and in the ClimateHub and Samsung EHS systems.







Samsung Electronics Air Conditioner Europe B.V.
Evert van de Beekstraat 310, 1118 CX Schiphol

P.O. Box 75810, 1118 ZZ Schiphol The Netherlands +31 (0)8 81 41 61 00

¹A2W Condition : (Heating) Water In/Out 30°C/35°C, Outdoor Air 7°C[DB]/6°C[WB]; (Cooling) Water In/Out 23°C/18°C, Outdoor Air 35°C[DB].

²A2W Condition : (Heating) Water In/Out 47°C/55°C, Outdoor Air 7°C[DB]/6°C[WB].

³65°C down to +10°C (max. 60°C down to -5°C)